ЭФИРОМАСЛИЧНЫЕ И ЛЕКАРСТВЕННЫЕ РАСТЕНИЯ. БИОХИМИЯ РАСТЕНИЙ

UDC 662.63:665.523:665.52/.54 DOI: 10.25684/0513-1634-2023-147-7-18

# SCREENING STUDIES OF WOODY PLANTS AS SOURCES OF ESSENTIAL OILS

Yurii Vladimirovich Plugatar<sup>1</sup>, Oksana Mikhailovna Shevchuk<sup>1</sup>, Galina Aleksandrovna Soltani<sup>2</sup>, Tatiana Mikhailovna Sakhno<sup>1</sup>, Sergey Aleksandrovich Feskov<sup>1</sup>, Irina Anatolievna Fedotova<sup>1</sup>

<sup>1</sup> The Nikitsky Botanical Gardens — National Scientific Center of the RAS 298648, The Republic of the Crimea, Yalta, Nikita, Nikitsky Spusk Street 52 <sup>2</sup>Federal State Institution "Sochi National Park", "Arboretum" park, 354002, Russia, Sochi, Kurortny prospect, 74

### E-mail: oksana\_shevchuk1970@mail.ru

The article presents the results of screening studies of raw materials of woody plants growing in humid subtropical conditions ("Sochi National Park", "Arboretum" park) for the presence of essential oil. The mass fraction of essential oil was determined in fresh raw materials by hydrodistillation on Ginsberg apparatuses. The component composition of essential oils was established using a hardware and software complex based on the chromatograph "Chromatek-Crystal 5000.2". The raw materials (freshly harvested leaves) of 52 species and cultivars of wood introduced species were studied. Essential oil was detected in 39 species. A high yield of essential oil (from 0.5% of the wet weight) was noted in *Melaleuca armillaris* (Sol. ex Gaertn.) Sm. (0.51%), *Laurus nobilis* L. (0.53%), *Callistemon salignus* cv. 'Mauve Mist' (0.54%), *Eucalyptus globulus* Labill. (0.57%), *Eucalyptus niphophila* Maiden & Blakely (0.66%), *Callistemon linearifolius* (Link) DC. (0.70%), *C. coccineus* F. Muell. (0.78%), *C. viminalis* (Sol. ex Gaerth.) G. Don (0.80%), *Thuja plicata* cv. 'Zebrina' (0.85%), *Callistemon phoeniceus* Lindl. (0.86%), *Cinnamomum camphora* (L.) J. Presl (1.2%), *C. glanduliferum* (Wall.) Meisn. (1.6%), *Eucalyptus cinerea* F. Muell. ex Benth. (1.14%), *E. globulus* subsp. globulus (1.67%). The highest yield of essential oil among the studied species was noted in *Umbellularia californica* (Hook. & Arn.) Nutt. – 5.10% of the wet weight.

Key words: woody plants; essential oil; mass fraction; component composition; humid subtropics

#### Introduction

Essential oils are a mixture of volatile fragrant substances produced by plants during life. Being one of the varieties of highly effective biologically active substances, they have a wide spectrum of action: antioxidant, antimicrobial, expectorant, diuretic, antispasmodic, anti-inflammatory, etc. [2, 6].

More than 1000 compounds have been isolated from essential oils, which greatly

expands the possibilities of their use in various industries [16]. The composition of essential oils includes hydrocarbons, alcohols, esters, ketones, lactones, aromatic compounds, etc. It is the chemical composition – the ratio of those or other components that determine the value of an essential oil and the directions of its use. To date, the properties of essential oils of about 5,000 plants have been studied, but about 300 are suitable for commercial use. Along with traditional essential oil plants, much attention is paid to studying the accumulation of secondary metabolites in the raw materials of woody plants and determining the applications of their biological activities (antioxidant, antimicrobial, anti-inflammatory, antispasmodic, etc.) [6]. The use of raw materials of woody plants has a number of advantages, among which: a significant increase in biomass; the possibility of using various types of raw materials (bark, wood, green biomass, fruits/cones) in the process of taking care of green spaces and logging, as well as when laying industrial plantations – their longevity and minimal care in the subsequent period. Essential oils of woody plants of the genera *Citrus L., Eucalyptus* L'hér.,

#### **Results and discussion**

When collecting plant raw materials in autumn, trace amounts of essential oil (up to 0.001%) were detected in five of the studied species: *Beilschmiedia roxburghiana* Nees, *Callistemon citrinus* (Curtis) Skeels, *Citrus limon* (L.) Osbeck and *C. sinensis* (L.) Osbeck, *Lantana camara* L. In nine species, essential oil was not obtained by hydrodistillation: *Cinnamomum daphnoides* Siebold & Zucc., *Lindera benzoin* (L.) Blume, *Lindera setchuenensis* Gamble, *Lophostemon confertus* (R.Br.) Peter G. Wilson & J.T. Waterh., *Machilus thunbergii* Siebold & Zucc., *Melaleuca styphelioides* Sm., *Platycladus orientalis* (L.) Franco, *Schinus dependens* var. *longifolia* Fenzl. ex Engler in Martius and *Syzygium paniculatum* Gaerth (fig. 1-6).






Fig. 1 Inflorescence of *Melaleuca armillaris* (Sol. ex Gaertn.)



Fig. 3 Platycladia of *Thuja plicata* cv. Zebrina

Fig. 2 Inflorescences of *Callistemon coccineus* F. Muell.




Fig. 4 Inflorescences of *Callistemon phoeniceus* Lindl.




Fig. 5 Leaves of *Eucalyptus cinerea* F. Muell. ex Benth Fig. 6 Leaves of Umbellularia californica (Hook. & Arn.) Nutt.



A high yield (from 0.5% of the wet weight) of essential oil was noted in *Melaleuca* armillaris (Sol. ex Gaertn.) Sm. (fig. 1) (0.51%), Laurus nobilis L. (0.53%), Callistemon salignus cv. 'Mauve Mist' (0.54%), Eucalyptus globulus Labill. (0.57%), E. niphophila Maiden & Blakely (0.66%), Callistemon linearifolius (Link) DC. (0.70%), C. coccineus F. Muell. (0.78%) (fig. 2), C. viminalis (Sol. ex Gaerth.) G. Don (0.80%), Thuja plicata cv. 'Zebrina' (0.85%) (fig. 3), Callistemon phoeniceus Lindl. (0.86%) (fig. 4), Cinnamomum camphora (L.) J. Presl (1.2%), C. glanduliferum (Wall.) Meisn. (1.6%), Eucalyptus cinerea F. Muell. ex Benth. (1.14%) (fig. 5), E. globulus subsp. globulus (1.67%). The maximum yield of essential oil among all studied species was noted in Umbellularia californica (Hook. & Arn.) Nutt. (fig. 6) – 5.10% of the raw mass (13.04% by absolutely dry weight) (table).

Table

Dynamics of essential oil content and its component composition in the raw material of woody introduced species in humid subtropics (Park «Arboretum», Sochi National Park)

Nº	Species, cultivar	Yield of essential oil from wet	The main components of	
		weight, %	essential oil,%	

10

		October, 2021 г.	Мау, 2022 г.	
1	2	3	4	5
1		Cupressaceae		
1	Thuja koraiensis cv. Aurea	0.20	*	α-thujone – 46.06 <i>trans</i> -sabinyl acetate – 12.82
2	<i>Thuja occidentallis</i> cv. Ellwangeriana Aurea	0.65	*	$\alpha$ -thujone – 48.05 $\beta$ -thujone –17.55
3	Thuja plicata cv. Zebrina	0.85	*	$\alpha$ -thujone – 84.09 $\beta$ -thujone –6.59
4	Thuja standishii (Gordon) Carriere	0.20	*	α-thujone – 58.29 fenchone – 12.27
5	Thuja sutchuenensis Franch.	0.14	*	α-thujone – 40.70 trans-sabinyl acetate – 11.79 hibaene – 10.8
	NET CONTRACTOR	Anacardiaceae	2	
6	Schinus lentiscifolius Marchand	0.40	*	$\beta$ -pinene – 16.07 $\alpha$ -pinene – 12.82 bicyclogermacren – 12.83
		Lauraceae		
7	<i>Apollonias barbujana</i> subsp. <i>barbujana</i> (Cav.) Bornm.	0.074	*	linalool – 28.53 methyl eugenol – 9.6
8	Cinnamomum camphora (L.) J. Presl	1.2	1.57	camphor $-72.23$ $\beta$ -selinene $-5.79$
9	Cinnamomum chekiangense Nakai	0.30	0.34	E-nerolidol – 43.81 (E)-atlantone – 19.48
10	<i>Cinnamomum</i> glanduliferum (Wall.) Meisn.	1.6	1.00	camphor – 40.44 bornyl acetate – 8.29
11	Cinnamomum sieboldii Meisn.	0.05	0.10	(E)-citral – 23.70 (Z)-citral – 12.86
12	Laurus canariensis Willd.	0.19	0.50	1,8-cineole – 42.22 α-terpinyl acetate – 16.70
13	Laurus nobilis L.	0.53	0.24	1,8-cineole – 35.69 α-terpinyl acetate –10.26
14	Laurus nobilis f. salicifolia	0.27	0.04	1,8-cineole – 30.02 linalool – 21.40 α-terpinyl acetate – 12.18
15	Lindera angustifolia W.C. Cheng	0.31	0.43	(Z)-ocimene – 45.01 $\beta$ -eudesmol –10.71

		and the second		Continuation of the tac
1	2	3	4	5
16	Umbellularia californica (Hook. &	5.10	1.60	umbellulone – 36.43
	Am.) Nutt. (Рис. Fig. K)		The state of the	1,8-cineole – 17.29
		Myricaceae		
7	Myrica cerifera L.	0.38	0.016	1,8-cineole – 26.57
				α-pinene – 14.11
8	Callistemon coccineus F. Muell.	0.78	0.24	1,8-cineole – 85.85
9	Callistemon linearifolius (Link)	0.70	0.74	1,8-cineole – 74.67
1	DC.			$\alpha$ -terpineol – 11.94
20	Callistemon pallidus (Bonpl.) DC.	0.25	0.17	1,8-cineole – 73.61
				a-terpineol –14.77
21	Callistemon phoeniceus Lindl.	0.86	0.20	1,8-cineole – 81.70
2	Callistemon rigidus R. Br.	0.10	0.08	1,8-cineole – 68.93
1	Curristenion rightins Iti Di			a-terpineol –16.53
3	Callistemon salignus cv. Mauve	0.54	0.49	1,8-cineole – 77.79
23	Mist			$\alpha$ -terpineol – 11.49
4	Callistemon speciosus (Sims)	0.43	0.14	1,8-cineole – 65.56
24	Sweet	0.15		$\alpha$ -pinene – 15.08
.5	Callistemon viminalis (Sol. ex	0.80	0.45	1,8-cineole – 62.84
	Gaerth.) G.Don	0.00		$\alpha$ -terpineol – 9.32
6	Eucalyptus cinerea F. Muell. ex	1.14	1.08	1,8-cineole – 67.77
,0	Benth.	1.1-	1.00	$\alpha$ -terpinyl acetate -17.05
.7	Eucalyptus globulus Labill.	0.57	0.80	1,8-cineole – 65.92
, /	Luculypius globulus Labin.	0.37	0.00	$\alpha$ -pinene – 9.19
0	Eucaluptus alabulus suber	1.67	1.00	1,8-cineole – 84.05
28	Eucalyptus globulus subsp. globulus	1.07	1.00	1,0-0110010 - 04.05
0	0	0.66	0.55	1,8-cineole – 69.95
29	<i>Eucalyptus niphophila</i> Maiden & Blakely	0.00	0.55	$\alpha$ -terpineol – 9.25
0		0.013	0.028	$\beta$ -caryophyllene – 10.41
30	<i>Feijoa sellowiana</i> (O.Berg) O.Berg	0.015	0.020	(+)-spathulenol – 10.36
1		0.13	0.05	geranyl acetate – 17,93
1	<i>Leptospermum scoparium</i> J.R.Forst. & G.Forst.	0.15	0.05	$\beta$ -eudesmol – 11,03
	J.R.PUISt. & U.PUISt.			$\alpha$ -eudesmol – 11,05 $\alpha$ -eudesmol – 10,21
2	Leptospermum scoparium f. rubra	0.20	0.13	neointermedeol –14.62
2	J.R.Forst. & G.Fors.	0.20	0.15	$\beta$ -selinene –10.86
	J.R.1 015t. & U.1 015.			$\alpha$ -selinene – 10.34
3	Melaleuca armiliaris	0.51	0.38	methyl eugenol – 97.51
5	(Sol. ex Gaertn.) Sm.	0.51	0.30	methyr cugenor - 97.31
34	Melaleuca ericifolia Sm.	0.059	0.53	1,8-cineole – 56.09
+	Ivicialenca cricijona SIII.	0.037	0.55	$\alpha$ -pinene – 6.12
35	Myrrhinium atropurpureum	0.051	0.09	$\alpha$ -pinene – 19.41
, ,	<i>Myrrhinium atropurpureum</i> Schott	0.031	0.09	viridiflorol – 11.43
-	Schott	Rutaceae		vindinoi0i – 11.43
36	Citrange cv. Sochinsky	0.072	*	linalool $-27,32$
U	Curange ev. Soumnisky	0.072		$\gamma$ -terpinene – 19,82
				(Z)-ocimene $- 19,82$
37	Citrus paradisi cv. Sochinsky	0.03	*	linalool – 63.71
	Curus purudist ev. Soennisky	0.05		terpinen-4-ol – 3.97
			Pro processione	$\alpha$ -terpineol – 3.97
		Vorbonocco		u-terpineor - 5.90
20	Alousia ala qua dun falia Chana	Verbenacea	*	biovalogona 101
38 Raw	Aloysia chamaedryfolia Cham.	0.11	- f.a.	bicyclogermacren $-19.14$
			a too inni - n	(+)-spathulenol – 8.72
				$(-)$ - $\beta$ -elemene – 8.68

Continuation of the table

\*Raw materials of these species have not been studied

The dynamics of the mass fraction of essential oil was studied in the raw materials of 28 plant species. In 17 species, the content of essential oil in the leaves was higher in autumn, in 9 species there was a slight increase in the content of essential oil in spring. None of the studied species and cultivars with a low mass fraction of essential oil showed high results in another season. The dynamics of the mass fraction of essential oil was practically absent in *Callistemon citrinus* (Curtis) Skeels, *C. rigidus* R. Br., *C. linearifolius* (table).

The change in the essential oil content in the freshly harvested leaves of *Umbellularia californica* is significant, which decreased from 5.10% in autumn to 1.60% in spring. Similarly, the essential oil content of *Myrica cerifera* L. and *Callistemon coccineus* decreased by more than three times in the spring. The opposite situation is with *Melaleuca ericifolia* Sm., which has essential oil content 10 times higher in spring compared to autumn (0.53% and 0.059%, respectively).

The combination of components determines the aroma of the essential oil and possible directions of practical use. The main components of the essential oil of the genus Thuja L. representatives are thujones ( $\alpha$ -thujone and  $\beta$ -thujone), the mass fraction of which, as well as its content, varies significantly among the studied species and cultivars. The highest total thujone content (more than 90%) was found in the essential oil of Thuja plicata cv. 'Zebrina'. This cultivar is also characterized by the highest yield of essential oil (0.85%). There is quite contradictory information about the applications of biological activity of thujones belonging to the group of chemical compounds of terpenoids (bicyclic terpene ketones). There are data on the poisonous properties of thujones [9, 19]. At the same time, Th. plicata essential oil has phytoncidal activity, a tonic effect, and is effective when used in medicine as an expectorant and antiviral agent [14, 22]. The high content of  $\alpha$ - and  $\beta$ -thujones determines the high antibacterial (MIC values 0.50–1.25 mg/ml) and antifungal (MIC 0.87–1.12 mg/ml) activities of thuja essential oil [36]. In this regard, *Thuja plicata* cv. 'Zebrina' may be of considerable interest as a source of valuable essential oil of pharmacological prospects. In addition, an earlier study of the component composition of the essential oil of Th. plicata and Th. plicata cv. 'Zebrina' in the conditions of the Southern coast of the Crimea and the Republic of Abkhazia, indicates a consistently high content of  $\alpha$ - and  $\beta$ -thujones (up to 90%) in the raw materials of this cultivar [22]. In 16 studied species and cultivars, the main component of essential oil is monocyclic terpene 1,8-cineole (eucalyptol). The highest content of eucalyptol was found in representatives of the Myrtaceae family of the genera Callistemon L., Eucalyptus L., Laurus L., Melaleuca ericifolia, Myrica cerifera L., in particular, in the essential oil of Callistemon salignus cv. 'Mauve Mist', the mass fraction of 1,8-cineole reaches 77.79%, C. phoeniceus Lindl. - 81.70%, C. coccineus - 85.85% and Eucalyptus globulus subsp. globulus - 84.05%. The substantial content of eucalyptol causes antiseptic properties, high antimicrobial activity of essential oil against gram-positive and gram-negative bacteria (Streptococcus pyogenes Rosenbach, Staphylococcus aureus Rosenbach and Pseudomonas aeruginosa Migula) [30], is the basis for its use in pharmacology and the perfume and cosmetics industry. The high content of eucalyptol in combination with  $\alpha$ -terpinyl acetate is a feature of the essential oil of species and cultivars of the genus Laurus L. The maximum mass fraction of these components was noted in L. canariensis (42.22% and 16.7%, respectively). The essential oil of L. canariensis is also characterized by sabinene (7.59%); L. nobilis –  $\alpha$ -terpineol (7.33%) and L. nobilis cv. Salicifolia – linalool and methyl eugenol (21.40% and 11.54%, respectively). The main component in essential oil from the leaves of Cinnamomum camphora (L.) J. Presl and C. glanduliferum (Wall.) Meisn. is ketone camphor - 72.23% and 40.44%, respectively. Camphor has a wide range of biological effects, including antibacterial,

antioxidant, anti-inflammatory and insecticidal. In folk medicine, essential oil with a high content of camphor is used to treat bacterial and fungal infections [17, 20-23].

Two other representatives of the genus *Cinnamomum* accumulate essential oil of the perfume application. In the essential oil of *Cinnamomum sieboldii* Meisn. (fig. 7) the main components are monoterpene acyclic aldehyde citral in the form of two isomers of E- and Z-citrals (geranial and neral) (the total mass fraction is 36.56%). Citral has a wide industrial application, can be used as a preservative, in the food, soap and perfume and cosmetic industries; exhibits antimicrobial activity. Different isomers of citral have different aromas. The investigated essential oil of *Cinnamomum sieboldii* contains 23.7% geranium, which gives the essential oil a lemon aroma, and neral adds fruity notes [10, 26].

The essential oil of *Cinnamomum chekiangense* Nakai, due to the high content of sesquiterpenic alcohol E-nerolidol, has a woody-floral-citrus aroma. Nerolidol is used as a component of perfume compositions and food essences, as a fragrance fixative; causes antimicrobial, antioxidant, antiparasitic, skin-repellent, analgesic, anti-inflammatory and anti-cancer [3] action of essential oil. Another major component of this type of essential oil – E-atlantone - has a mucolytic effect [4].

The main component of the essential oil of *Leptospermum scoparium* J.R. Forst. & G. Forst. is geranyl acetate (17.93%), which has a floral-fruity aroma with hints of rose and geranium, and eudesmol, also present in the essential oil, gives the oil a slightly sweet woody note (Sharangi, 2021). Special aroma of essential oil of *L. scoparium* f. *rubra* (fig. 8) is woody-earthy with patchouli notes. Such aroma is due to the presence of neointermedeol (14.62%) and  $\beta$ - and  $\alpha$ -selinenes (10.86% and 10.34%, respectively) in the essential oil. The last two compounds are sesquiterpenes, which are also characterized by antiseptic action [29].



#### Fig. 7 Leaves of *Cinnamomum sieboldii* Meisn.

Fig. 8 Inflorescences of Leptospermum scoparium f. rubra J. R. Forst. & G. Fors.

Essential oils of *Schinus lentiscifolius* Marchand, and to a lesser extent (due to the lower essential oil content), *Myrrhinium atropurpureum* Schott, are characterized by the presence of  $\alpha$ - and  $\beta$ -pinenes. Pinene – bicyclic monoterpene is a feature of the essential oil of many coniferous and deciduous plants. The high content of this component causes a wide range of

biological activity of plant raw materials, manifested in anticoagulant, antitumor, antimicrobial, antimalarial, antioxidant, anti-inflammatory, anti-leishmaniosis and analgesic effects [9, 27, 38];  $\alpha$ -pinene has antibacterial activity against a dangerous antibiotic-resistant strain of *Staphylococcus aureus* MRSA and *Campylobacter jejuni* bacterium that causes campylobacteriosis [14].  $\beta$ -pinene has disinfectant and insecticidal properties [37], it is used in the perfume industry for the synthesis of fragrant substances [33].

Apollonias barbujana subsp. barbujana (Cav.) Bornm., Citrange cv. 'Sochinsky' and Citrus paradisi cv. 'Sochinsky' can be distinguished as sources of linalool. It belongs to the group of chemical compounds of terpenoids and has anticonvulsant, bactericidal and antispasmodic properties [7, 9]. Linalool has a floral-citrus aroma, and is promising for use in the food and perfume and cosmetics industry [11].

The main components of *Feijoa sellowiana* (O. Berg) O. Berg are two sesquiterpenoids  $-\beta$ - caryophyllen and alcohol (+)-spathulenol. Caryophyllen is used to compose perfume compositions, in the production of perfumes for soap, cosmetics, in the synthesis of some fragrant substances, and spathulenol gives the essential oil a bitter-spicy aroma [15].

The main components of Lindera angustifolia W.C. Cheng are monoterpene hydrocarbon (Z)-ocimene (45.01%) and bicyclic sesquiterpenic alcohol  $\beta$ -eudesmol (10.71%). (Z)-ocimene often occur naturally in the form of mixtures of various forms. The mixture, like pure compounds, is oils with a pleasant smell. They are used in perfumes because of their sweet herbal aroma and are believed to have antifungal properties. β-eudesmol has a slightly sweet and predominantly woody aroma [12, 29]. Methyl eugenol is the methyl ester of eugenol, found in the essential oil of Melaleuca armillaris (Sol. ex Gaertn.) Sm. in a fairly large amount – 97.51%. Methyl eugenol is a common phenylpropanoid found in many plant species and has a clove odor. The literature provides information about its sedative, antispasmodic and antitussive properties, as well as antifungal activity [7, 9, 32]. It is used in the food industry (as a flavoring agent) and the perfumery and cosmetics industry. The essential oil of Aloysia chamaedryfolia Cham. contains sesquiterpenes bicyclogermacrene (19.14%), (+)-spathulenol (8.72%) and  $\beta$ -elemene (8.68%), which gives the oil an earthy mushroom aroma, which makes its use in perfumery unpromising. However, these components have anti-inflammatory, antibacterial, antifungal properties and high antioxidant activity [25, 28]. Of particular interest is Umbellularia californica (Hook. & Arn.) Nutt., accumulating in the autumn a significant amount of essential oil (above 5%) with the major component umbellulone (mass fraction 36.43%). Umbellulone is a monoterpene ketone that has a negative effect on the human central nervous system, provokes coordination disorders and hypotension [21]. There are data on the larvicidal properties of this compound [31], which allows us to consider the essential oil U. californica is promising for the development of biological methods

## to combat harmful insects.

# Conclusion

Thus, the presence of essential oil was found in 38 species and cultivars of tree introducents growing in the collection of "Arboretum" park ("Sochi National Park"), in the humid subtropical climate of the Black Sea coast of the Caucasus. 15 species have a high content of essential oil (above 0.5% of the wet weight).

The highest yield of essential oil among the studied species was noted in *Umbellularia californica* (Hook. & Arn.) Nutt. – 5.10% of the wet weight (13.04% by absolutely dry weight). The study of the dynamics of the accumulation of essential oil indicates that in most of the studied species, the content of essential oil in spring is either significantly lower or within the margin of error compared with autumn.

It is established that *Thuja plicata* cv. 'Zebrina' may be of considerable interest as a source of valuable essential oil of pharmacological application, due to the high content of  $\alpha$ -and  $\beta$ -thujones.

Callistemon salignus cv. 'Mauve Mist', C. phoeniceus Lindl., C. coccineus and Eucalyptus globulus subsp. globulus are characterized by containing promising essential oil that can be used as pharmacological and perfumery-cosmetic products, due to a significant mass fraction of 1,8-cineole (eucalyptol) (84.05%). The high content of eucalyptol in combination with  $\alpha$ -terpinyl acetate is characteristic of the essential oil of species and cultivars of the genus Laurus L. The maximum mass fraction of these components was noted in L. canariensis – (42.22% and 16.7%, respectively). The source of camphor is Cinnamomum camphora (L.) J. Presl and C. glanduliferum (Wall.) Meisn.

The essential oil of *Schinus lentiscifolius* Marchand can be used as sources of pinene ( $\alpha$ - and  $\beta$ -pinene). The essential oil of *Apollonias barbujana* subsp. *barbujana* (Cav.) Bornm. and *Citrange cv.* 'Sochinsky' and *Citrus paradisi* cv. 'Sochinsky' as sources of linalool.

*Cinnamomum sieboldii* (lemon aroma with fruity notes), *C. chekiangense* (woody-floral-citrus aroma), *Leptospermum scoparium* (floral-fruity aroma with a sweet woody tint), *Lindera angustifolia* (woody-herbal aroma) are suitable for perfumery application, because of the unique combination of essential oil major components.

*Umbellularia californica* is of interest as a natural source of umbellulone, which has potential in the development of biological methods of plant protection.

#### References

1. Adams R.P. Identification of essential oil compounds by gas chromatography/quadrupole mass spectroscopy // Allured Pub. Corp., USA, 2007. – 804 p.

2. *Belousova N.I.* Composition of essential oils of wild rosemary flora of Siberia and the Russian Far East: thesis of candidate of chemical sciences, Novosibirsk, 1996. – 140 p.

3. *Chan W., Tan L.T., Chan K., Lee L., Goh B.* Nerolidol: A Sesquiterpene Alcohol with Multi-Faceted Pharmacological and Biological Activities // Molecules. – 2016. – Vol. 21. DOI:10.3390/molecules21050529

4. Chemical technology. General chemical technology of organic substances. – M. – 1966. – P. 68-119

5. *Cherkashina E.V.* Problems of the development of essential oil production in Russia // Scientific notes of the Petrozavodsk State University. – 2014. – Vol. 2. – P. 77-79.

6. Dubinskaya V.A., Polyakov N.A., Efremov A.A., Efremov E.A. Determination of the biological activity of essential oils using biotest systems *in vitro* // Chemistry of plant raw materials. – 2013. – Vol. 3. – P. 149-153.

7. Duke J.A. CRC handbook of medical plants. Baca Raton (Fla): CRC press, 1986. – 677 p.

8. Frantsuzov V.V. Trends of the world market of cosmetics // Bulletin of foreign commercial information. – 2008. – Vol. 79. – P. 12-15

9. Golovkin B.N., Rudenskaya R.N., Trofimova I.A., Shreter A.I. Biologically active substances of plant origin. – Moscow: Nauka, 2001. – Vol. 2. – 764 p.

10. Grace O.O. Evaluation of the antimicrobial activity of citral // Letters in Applied Microbiology. – 1989. – Vol. 9. – P. 105-108. DOI: 10.1111/j.1472-765X.1989.tb00301.x

11. Heifits L.A., Dashunin V.M. Odoriferous substances and other products for perfumery. – M.: Khimiya, 1994. – 256 p.

12. Hüsnü K., Buchbauer G. Handbook of essential oils: science, technology, and applications. – USA: Taylor and Francis Group, 2010. – 975 p.

13. Karpun Yu.N. Subtropical ornamental dendrology. Handbook. – St. Petersburg: VVM, 2010. – 399 p.

14. *Kim DS, Lee HJ, Jeon YD, Han YH, Kee JY, Kim HJ, Shin HJ, Kang J, Lee BS, Kim SH, Kim SJ, Park SH, Choi BM, Park SJ, Um JY, Hong SH.* Alpha-Pinene Exhibits Anti-Inflammatory Activity Through the Suppression of MAPKs and the NF-κB Pathway in Mouse Peritoneal Macrophages // Am J Chin Med. – 2015. – Vol. 43 (4). – P. 731-42. DOI: 10.1142/S0192415X15500457.

15. *Krebs H.C., Rakotoarimanga J.V., Habermehl G.G.* Isolation of spatulenol and (-)-caryophyllene oxide from Vernonia mollissima Don and <sup>1</sup>H and <sup>13</sup>C reassignment by two-dimensional NMR spectroscopy // Magnetic resonance in chemistry. – 1990. – Vol. 28. – P. 124-128. DOI: 10.1002/mrc.1260280207

16. Lamotkin S.A. Essential oils of coniferous plants of the Republic of Belarus. – Minsk: BSTU, 2022. – 286 p.

17. Marasini B.P., Baral P., Aryal P., Ghimire K.R., Neupane S., Dahal N., Singh A., Ghimire L., Shrestha K. Evaluation of antibacterial activity of some traditionally used medicinal plants against human pathogenic bacteria // Research Article. – 2015. – P. 1-6. DOI: 10.1155/2015/265425

18. Methodological and methodic aspects of the introduction and breeding of aromatic and medicinal plants / O.M. Shevchuk, V.P. Isikov, L.A. Logvinenko. Edited by Yu.V. Plugatar. – Simferopol: PH "ARIAL", 2022. – 140 p.

19. Millet Y., Jouglard J., Steinmetz M.D., Tognetti P., Joanny P., Arditti J. Toxicity of some essential plant iols. Clinical and experimental study // Clin Toxicol. – 1981. – Vol. 18. – P. 1485-1498. DOI: 10.3109/15563658108990357

20. Mishra A.K., Dwivedi S.K., Kishore N., Dubey N.K. Fungistatic properties of essential oil of Cinnamomum camphora // International Journal of Pharmacognosy. – 1991. – Vol. 29, Iss. 4. – 1991. DOI: 10.3109/13880209109082892

21. Nassini R., Materazzi S., Vriens J., Prenen J., Benemei S., De Siena G., La Marca G., Andrè E., Preti D., Avonto C., Sadofsky L., Di Marzo V., De Petrocellis L., Dussor G., Porreca F., Taglialatela-Scafati O., Appendino G., Nilius B., Geppetti P. The 'headache tree' via umbellulone and TRPA1 activates the trigeminovascular system // Brain. – 2011. – Vol. 135 (Pt 2). – P. 376-390. DOI:10.1093/brain/awr272. PMID 22036959.

22. Plugatar Yu.V., Shevchuk O.M., Feskov S.A., Dmitriev L.B., Dmitrieva V.L., Leiba V.D., Gulanyan T.A., Gerasimchuk V.N. Component composition of Thuja plicata Donn ex D.Don essential oil growing on the Southern Coast of the Crimea and the Black Sea coast of the Caucasus // Questions of biological, medical and pharmaceutical chemistry. – 2019. – Vol. 22 (2). – P. 16-23. DOI: 10.29296/25877313-2019-02-03

23. Poudel D.K., Rokaya A., Ojha P.K., Timsina S., Satyal R., Dosoky N.S., Satyal P., Setzer W.N. The chemical profiling of essential oils from different tissues of *Cinnamomum camphora* L. and their antimicrobial activities // J. Molecules. – 2021. – Vol. 26. – Iss. 17. – P. 5132. DOI: 10.3390/molecules26175132

24. *Pragadheesh V.S., Saroj Arvind, Yadav Anju, Chanotiya C.S., Alam M., Samad A.* Chemical characterization and antifungal activity of Cinnamomum camphora essential oil, Industrial Crops and Products // Industrial Crops and Products. – 2013. – Vol. 49. – P. 628-633. DOI: 10.1016/j.indcrop.2013.06.023

25. Ramos J.M.O., Santos C.A., Santana D.G., Santos D.A. et al. Chemical constituents and potential anti-inflammatory activity of the essential oil from the leaves of Croton argyrophyllus // Revista Brasileira de Farmacognosia. – 2013. – Vol. 23, Iss. 4. – P. 644-650. DOI:10.1590/S0102-695X2013005000045

26. Saddiq A.A., Khayyatb S.A. Chemical and antimicrobial studies of monoterpene: Citral // Pesticide Biochemistry and Physiology. – 2010. – Vol. 98, Iss. 1. – P. 89-93. DOI: 10.1016/j.pestbp.2010.05.004 27. Salehi B., Upadhyay S., Erdogan O.I., Kumar J.A., Jayaweera S.A., Dias D., Sharopov F., Taheri Y., Martins N., Baghalpour N. Cho W.C., Sharifi-Rad J. Therapeutic Potential of α- and β-Pinene: A Miracle Gift of Nature / Biomolecules. – 2019. – Vol. 9(11). – P. 738. DOI: 10.3390/biom9110738.

28. Santos E.D., Radai J.A.S., Felipe do Nascimentoa K., Formagio A.S.N. et al. Contribution of spathulenol to the anti-nociceptive effects of Psidium guineense // Nutritional Neuroscience. – 2022. – Vol. 25, Iss. 4. – P. 812-822.

29. Sharangi A.B. Aromatic plants: the technology, human welfare and beyond. – New-York, 2021. – 390 p.

30. Silva S.M., Yae A.S., Murakami F.S, Frensch G., Marques F., Nakashima T. Essential oils from different plant parts of *Eucalyptus cinerea* F. Muell. ex Benth. (Myrtaceae) as a source of 1,8-cineole and their bioactivities // Pharmaceuticals. – 2011. – Vol. 4(12). – P. 1535-1550. DOI: 10.3390/ph4121535

31. Tabanca N., Avonto C., Wang M., Parcher J.F., Ali A., Demirci B., Vijayasankar R., Khan I.A. Comparative Investigation of Umbellularia californica and Laurus nobilis leaf essential oils and identification of constituents active against aedes aegypti // Journal of Agricultural and Food Chemistry. – 2013. – Vol. 61 (50). – P. 12283-12291. DOI:10.1021 /jf4052682.

*32. Tan K. Hong; Nishida, Ritsuo.* Methyl Eugenol: Its Occurrence, Distribution, and Role in Nature, Especially in Relation to Insect Behavior and Pollination" // Journal of Insect Science. – 2012. – Vol. 12 (56). – P. 1-60. DOI:10.1673/031.012.5601. PMC 3500151. PMID 22963669.

33. *Tarasov S.M., Kononov G.N.* Complex chemical processing of wood. Technology of forest chemical and hydrolysis production. – M.: FSFEI HE MSUF, 2016. – 122 p.

34. *Tkachenko K.G.* Essential oil plants and essential oils: achievements and prospects, current trends in the study and application // Bulletin of the Udmurt University. -2011. - Vol. 1. - P. 88-100.

35. *Tkachev A.V.* Study of volatile substances of plants. – Novosibirsk: "Offset", 2008. – 969 p.

36. Tsiri D., Graikou K., Pobłocka-Olech L., Krauze-Baranowska M., Spyropoulos C., Chinou I. Chemosystematic Value of the Essential Oil Composition of Thuja species Cultivated in Poland—Antimicrobial Activity // Molecules. – 2009. – Vol. 14 (11). – P. 4707-4715. DOI: 10.3390/molecules14114707

37. Vinogradov B., Vinogradova N., Golan L. Aromatherapy. – Fultus Corp, 2006. – 219 p.

38. *Voroshilov V.N.* Search for new medicinal plant raw materials // Proceedings of the Research Institute of Medicinal and Aromatic Plants (VILAR). – 1941. – Vol. 6. – P. 1-256.

Статья поступила в редакцию 09.05.2023 г.